

WHAT IS ONLINE-REMOTE PROCTORED EXAM?



Online – Remote Proctored Exam | Overview

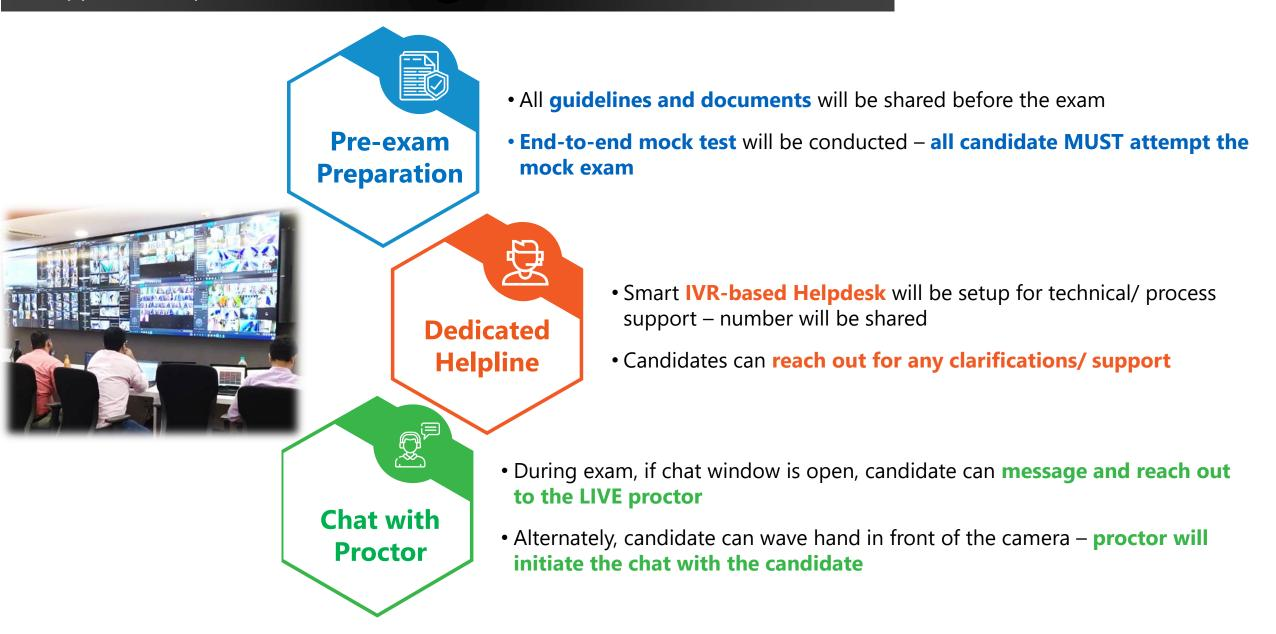




INSTRUCTIONS FOR CANDIDATES



Support & Helpdesk for the Candidates





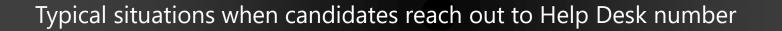
Process for the exam

Exams will be proctored **Thorough Mock Test** will be conducted to familiarize candidates with the process AND to check that required infrastructure is in place TEST The **Process** 0_0 Д e-Admit Card **Exam Day** & Guidelines Candidates will follow the same process to appear for the actual Candidates will receive their exam e-Admit card Candidates will have to abide by • Exam Guidelines all the guidelines, do's & don'ts Helpline will • System Requirements be available User Manual

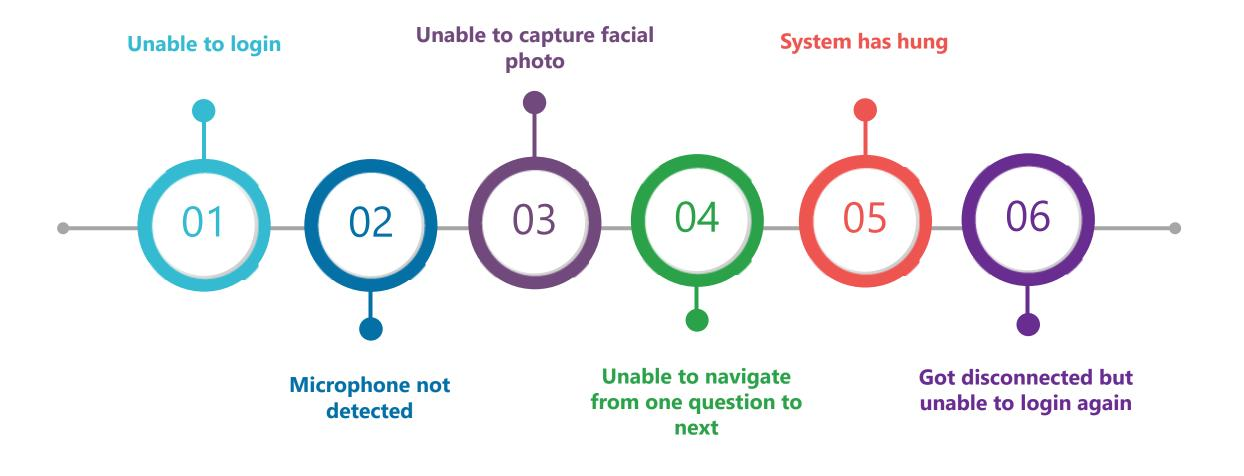
Wait for the Results

Result will be communicated to the candidates



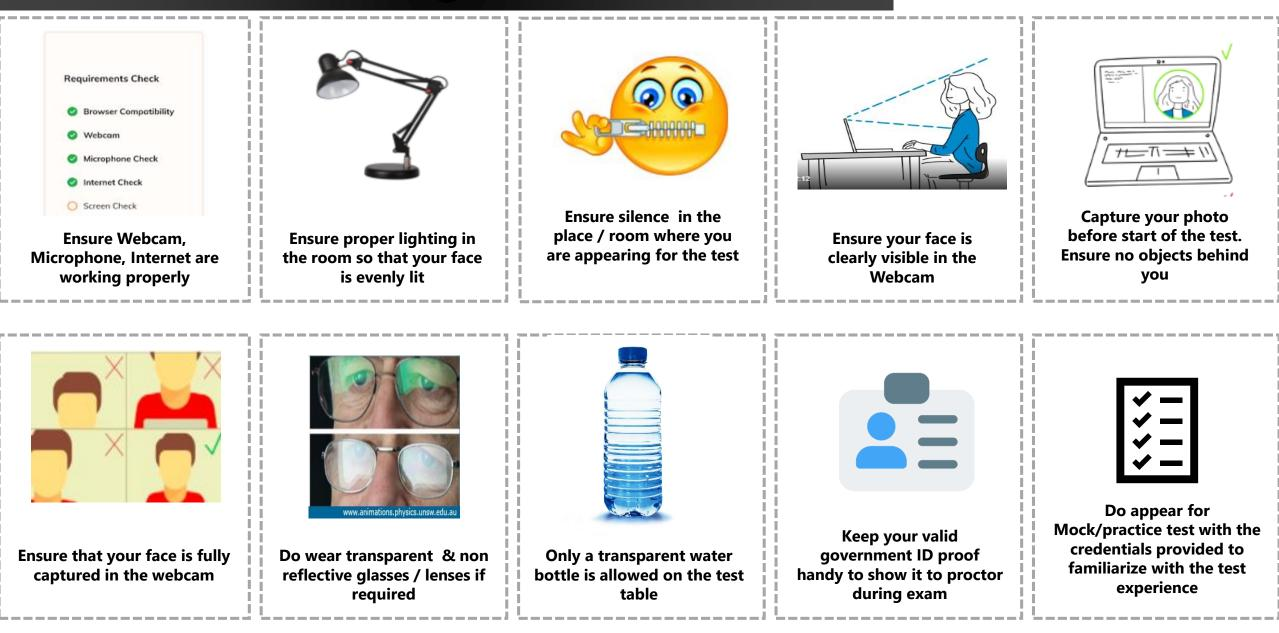


Helpdesk number is common – but mapped to multiple agents (experts) Helpdesk will be available during the mock exam, as well as actual exam



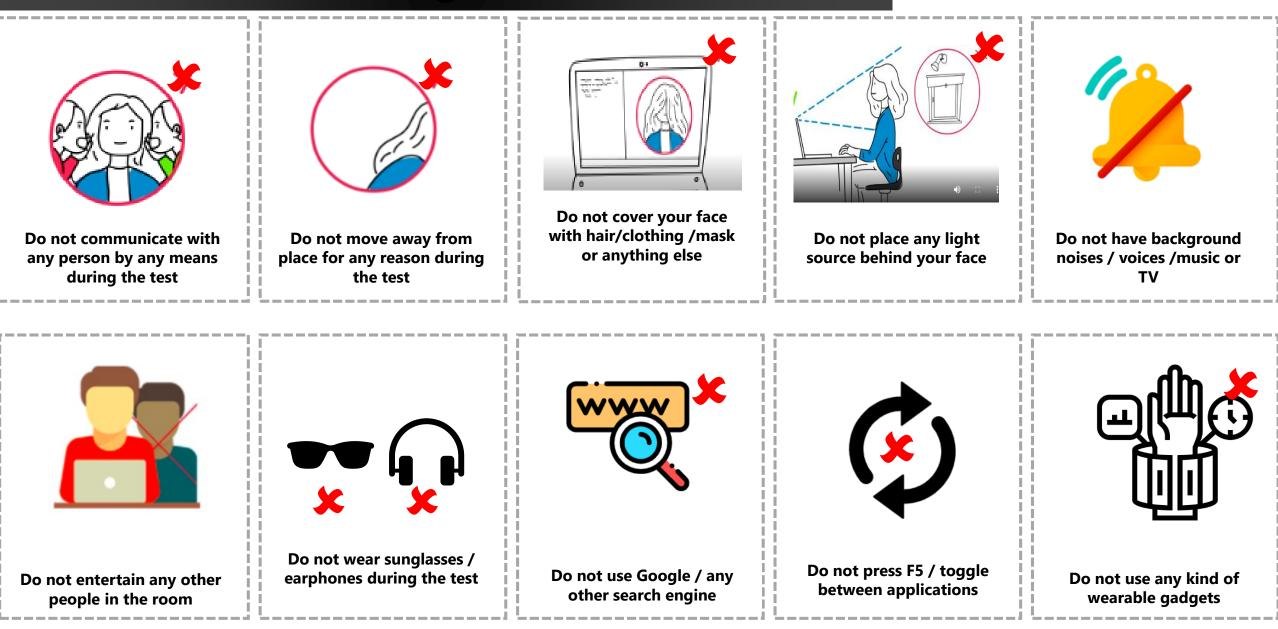


Instructions for the Online Exam | Some Do's





Instructions for the Online Exam | Some Don'ts





HARDWARE – SOFTWARE REQUIREMENTS



	Device	Laptop/ Desktop (recommended) Mobile/ Tablet
	RAM	Recommended 1 GB or above
	Microphone	Built-in microphones are acceptable, as are external microphones.
Hardware	Web camera	Webcam must have a minimum resolution of 640x480 @ 15 fps. Webcam may be internal or may be external and connected to the computer
	Recommended Internet Speed	1 MBPS or more – dedicated and continuous connectivity. Wired or wireless networks
	Processor	2 core or above
Software	Browser	Latest version of Chrome, Firefox, Safari, Edge
JUILWAIE	Other software needed	Download Any Desk - <u>https://anydesk.com/en</u>

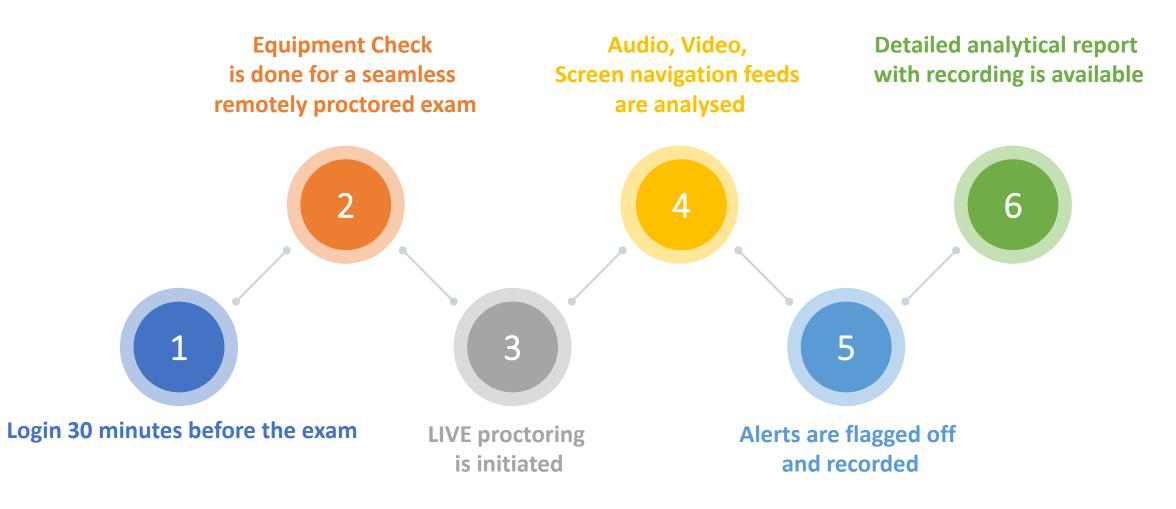
A **mock exam** will be conducted to ensure that System Requirements are tested beforehand



STEP-BY-STEP FLOW FOR THE EXAM



Test taking steps | Overview



A detailed user manual will be shared mentioning the step-by-step process



Check your computer compatibility for appearing in the examinations using the below links –

- To check **webcam**:
 - <u>https://webcammictest.com</u>
 - <u>https://webcamtests.com</u>
- \circ To check **microphone**:
 - <u>https://webcammictest.com/check-microphone.html</u>



Step-2 | Enter your ID & password and Details

122.167.127.220

Login ID	AA05YOB6
Password	
	I confirm my attendance by logging in Sign in Register

DATE : SEPTEMBER 14 2020 | TIME : 03:12:23 PM



Please fill up the form below.(Fields marked * are Mandatory)

The information collected belo	w will not be disclosed to third	parties. Please leave the fie	dds which are irrelevant.

Personal		
Personal Details		
First Name		
ast Name		
Vationality	Select Nationality	
Gender	O Male O Female	
Date of Birth	Date v Month v Year v	

Please Note: This is a representative form for demonstration purpose



Step-3 | Confirm your details & continue

Confirm your det	ails	
Candidate Name	Demo Test	
Roll number	AA05VJRJ	
		✓ I confirm that details are correct
		Continue Cancel



Step-4 | Read Instructions & Start the Exam

Read the follow	ving instructions of	carefully	Time left on this page: 09:4
General Instructions:			
• Before starting the test	t, please verify your User Id		
• Total Questions in the T	Test are 34.		
-		ad balawy	
Inere are 3 Sections a	and the break up is mention	led below:	
Section Name	No. of Questions	Question Nos.	
Section Name Verbal Ability	No. of Questions	Question Nos.	
Verbal Ability	10	01 to 10	
Verbal Ability Analytical Ability	10 10	01 to 10 11 to 20	
Verbal Ability Analytical Ability Descriptive Test	10 10	01 to 10 11 to 20 21 to 34	
Verbal Ability Analytical Ability Descriptive Test	10 10 14 Marking" for Wrong Answe	01 to 10 11 to 20 21 to 34	
Verbal Ability Analytical Ability Descriptive Test • There is no "Negative • Total Test Duration is 1	10 10 14 • Marking" for Wrong Answe 180 Minutes.	01 to 10 11 to 20 21 to 34 ers.	ne elapses the system will automatically submit your test.
Verbal Ability Analytical Ability Descriptive Test • There is no "Negative • Total Test Duration is 1 • You can submit your te	10 10 14 # Marking" for Wrong Answe 180 Minutes.	01 to 10 11 to 20 21 to 34 ers.	1e elapses the system will automatically submit your test.
Verbal Ability Analytical Ability Descriptive Test • There is no "Negative • Total Test Duration is 1 • You can submit your te	10 10 14 e Marking" for Wrong Answer table Minutes. est whenever you have compower directly when you are table	01 to 10 11 to 20 21 to 34 ers.	re elapses the system will automatically submit your test.

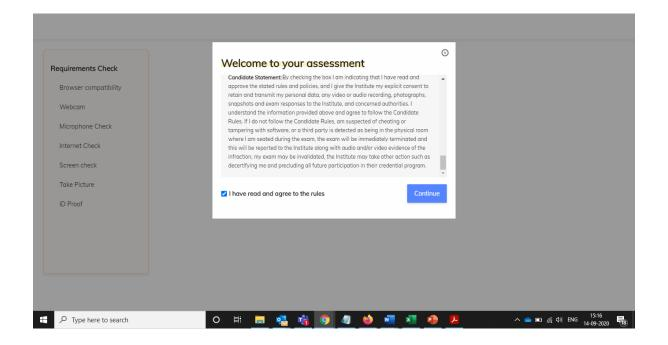
Please Note: The instructions are just a representation – actual exam instructions will be shared with all candidates.

The actual test time will not start until you click on the 'Start Exam' button.

Go through the instructions carefully and at ease.



Step-5 | Read through the Rules & Give Agreement



Please Note: These rules will be shared before the exam



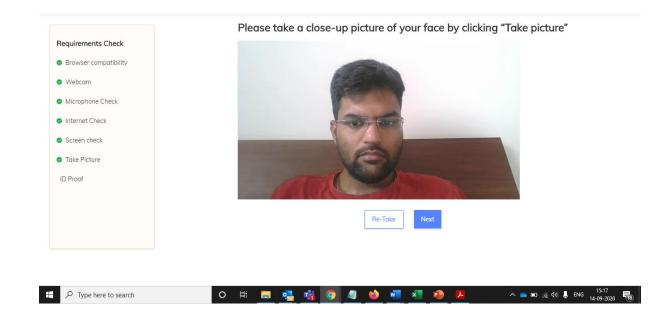
Step-6 | System will move into Automatic Equipment Check

mtrp.merittracpariksha.com wants to & Use your microphone			
Use your camera			
Browser compatibility	Great!		
Webcam			
Microphone Check			
Internet Check			
Screen check	8 8 8		
Take Picture			
ID Proof			
	•	Share	/our screen
			rittracpariksha.com wants to share the contents of your screen. Choose what you'd like to share.
		Requirements Check	Your Entire Screen Application Window Chrome Tab
			More Diversion and the second s
		Browser compatibility	A period and a finite of particular terms of the second se
Type here to search	O 🛱 🛤 🥵 💏 🧿 🥥 🦛 🍁 🚾 🧟 😰 🖊 - ^ 🛥 🖬 🕫 US 15-16	Webcam Microphone Check	
	H-177220		
		 Internet Check 	
		Screen check	
		Take Picture	
		ID Proof	Share
			Next
		Type here to search O	H 📕 🧏 🙀 🧿 🥒 🤲 📶 💆 🥐 🧏 🔥 🔺 👘 15-17

<u>Please Note:</u> Do not interrupt this process in between



Step-7 | Capture your Profile Picture



<u>Please Note:</u> Ensure your room is well lit | Face should be visible completely in the frame | Do not cover your face.

This profile picture will be benchmarked throughout the exam to capture any attempt of impersonation



Step-8 | Capture your ID Proof Picture



Please Note: Ensure your room is well lit | ID should be visible completely in the frame | Do not cover your ID List of permissible ID proofs will be shared with you before the exam.



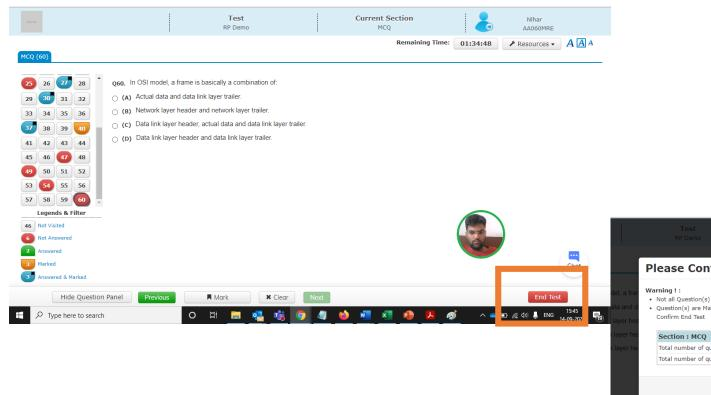
Step-9 | Attempt the answers in all sections

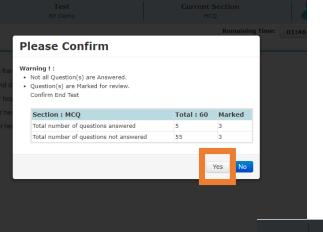
				Cu										n		
		I	RF Denio	1				A					Rer	naining Time:	01:47:23 🕨 Resou	urces - AAA
<pre></pre>	1CQ (60)					01133132	Resources •		MCQ (60)							
I I I I I I I I I I I I I I I I I I I		Q3. In which of the followin	g state Bandipur national park is	s located?						-	e satellite of which of the following	ng planet?				
									37 40							
C D benerse C D b																
		O (D) Tamilnadu								0 (0)						
)								- Contraction)
Wint A wind						Les-	/								A Contraction	
In failad In fair de Cassion fair In fair de Cassion fair		•							Filter Reset							
I construction from the formation of																
<pre>Index Cueston Rume! Revoor Index Inter Revoor Index Cueston Rume! Revoor Index Cueston Rume Index Rume</pre>									3 Not Answered							
International and	Answered								2 Answered							
Inder Question Parel Inder Q	0 Marked															Chat
Tope Question frame Number	Answered & Marked						Cha	it	3 Answered & Marked							
2 P Type here to search P Type here to search P Type here to search P Type here	Hide Questi	ion Panel Previous	Mark X Cle	ear Next					Hide Question	Panel Previous	Mark	× Clear Next				
Image: Constraint of the constraint o					 .		15:24 ISING		Type here to search	1	o 🛱 📕 🔩	📸 📀 🥠	📫 🐖 🖬 🕫	🕨 📕 🛷	^ 👄 🖬 🧖 🕼 🌡	ENG 15:32
2 2 2 3 4 5 6 7	> Type here to sear	ich C) = <u>= 👱 ч</u>			(A) Gasoline p	owered automobile	18								14-09-2020
2 3 3 4 4 4 4 4 4 4 4 4 4 4 4 4 4 4 4 5 Net Mark Index Net Index					21 22 23 24											
3 3 3 3 3 3 3 3 3 3 4 4 4 4 4 4 4 4 4 4 4 4 4 4 4 4 4 4 4 4 4 4 4 4 4 4 4 4 4 4 4 4 5 It Arwared 5 It Arwared 6 Arwared & Markat 1 It Mark * Clear * Clear <td></td> <td></td> <td></td> <td></td> <td>25 26 27 28</td> <td>O (c) Telegraph</td> <td></td>					25 26 27 28	O (c) Telegraph										
3 3 4 4 4 4 4 4 4 4 4 4 4 4 5 14 4 4 3 4 4 4 5 14 4 4 3 4 4 4 5 14 4 4 3 4 4 4 4 4 5 14 4 4 3 4 4 4 5 14 4 4 4 4 4 4 5 14 4 4 4 4 5 14 4 4 4 4 5 14 4 4 4 4 4 4 5 14 4 4 4 4 4 4 4 4 5 14 4 4 4 4 4 4 4 4 4 4 4 4 4 4 4 4 4 4 4 4 4 4 4 4 4 4 4 4 4 4 4 4 4 4 4 4					29 30 31 32	O (D) Telephone										
I I I I <td></td> <td></td> <td></td> <td></td> <td>33 34 35 36</td> <td></td>					33 34 35 36											
45 47 46 47 46 47 46 47 46 47 46 47 46 48 55 Not Visited 3 Not Answered 3 Not Answered 4 Answered 4 Chot 0 Answered & Harked Hide Question Panel Previous * Clear Next																
Legends & Filter 55 S5 S6 3 Not Answered 3 Narked 0 Answered & Marked Hide Question Panel Previous X Clear Next																
Legends & Filter 55 Not Visited 3 Not Answered 4 4 0 Answered & Marked Hide Question Panel Previous Market ** Clear						•										
3 Net Answered 2 Answered 0 Marked 0 Answered & Marked Hide Question Panel Previous Marked																
 Answered & Marked Hide Question Panel Previous Mark Clear Next 																
o Marked o Answered & Marked Hide Question Panel Previous Mark X Clear Next					=											
Answerd & Marked Hide Question Panel Previous Mark X Clear Next				_							—					
Hide Question Panel Previous Mark K Clear Next											Chat					
					_											
					Hide Quest	on Panel Previou	Mark	X Clear Next								
🕂 🔎 Type here to search 🛛 🔿 🛱 🥫 🥵 🤯 🏘 🍁 🚾 💌 🚸 🗷 👘 🔨 🖉 👘											45.24					

<u>Please Note:</u> These are just demo questions



Step-10 | Once done, click on the 'End Test' button & 'Confirm' the submission





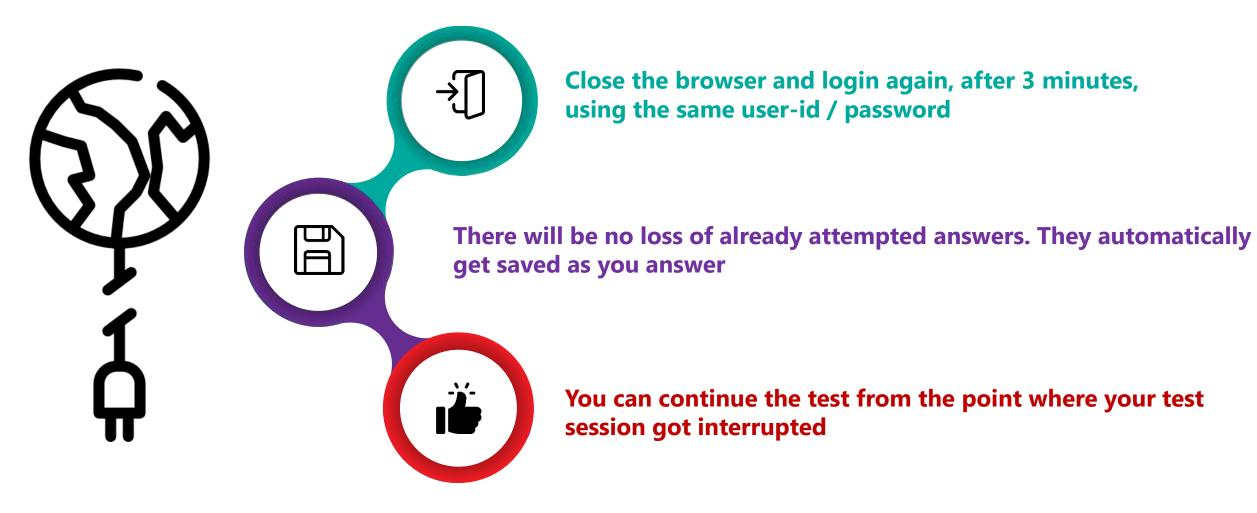


<u>Please Note</u>: These are just demo questions Click on *End Test* \rightarrow *Yes* \rightarrow *Confirm* (2 stage confirmation process)

Data link layer header and data link layer traile



Do not panic if the network gets interrupted





You are Continuously Monitored by the LIVE Proctor

Test RP Demo	Current Section Nihar MCQ AA060MF	RE	Test RP Demo	Current Section
	Remaining Time: 01:52:16 / Resources	s• AAA		Remaining Time: 01:51:46
		MCQ (60)		-
Q3. In which of the following state Bandipur national park is located?			Q3. In which of the following state Bandipur national park is located?	
7 8 (A) Karnataka		5 6 7 8	(A) Karnataka	
1 12 (B) Kerala	Chat	_ ⁽⁸⁾ 9 10 11 12	🔿 (B) Kerala	
5 16 (c) Madhya Pradesh	Proctor1	15:25:00	🔿 (c) Madhya Pradesh	
9 20 (D) Tamilnadu	move video widhet t	to your left 17 18 19 20	🔿 (D) Tamilnadu	
3 24	15:25:28	21 22 23 24	1	
7 28	Proctor1	25 26 27 28		
1 32	chat is overlapping i	it 29 30 31 32		
5 36	15:25:54	33 34 35 36		
5 36 & Filter No face or not looks in camera	Proctor1	33 34 35 36		
	initiating video call			
red	15:26:36	 S7 Not Visited 2 Not Answered 		
	I need help	Answered		
	Theed help.	Address		
8. Marked		Test Answered & Marked		
		RP Demo		
iide Question Panel Previous 🗏 Mark 🗱 Clear Next		Hide Quest	tion Panel Previous 🗏 Mark 🗱 Clear Next	





Q&A PLEASE PUT YOUR QUESTIONS IN THE CHAT AREA



ALL THE BEST..!



Thank You